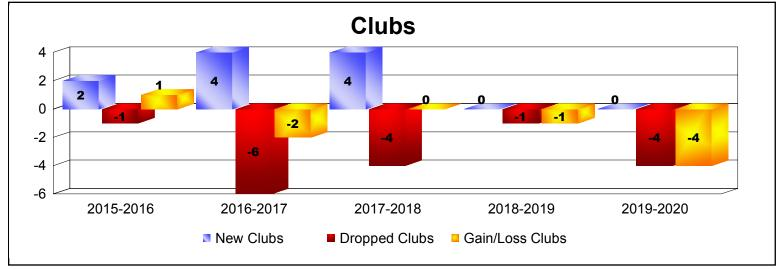
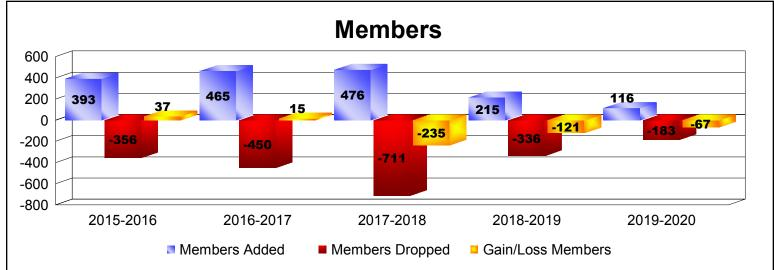
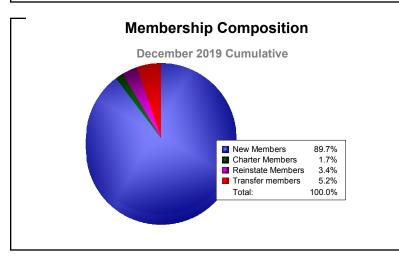
District 2 E2

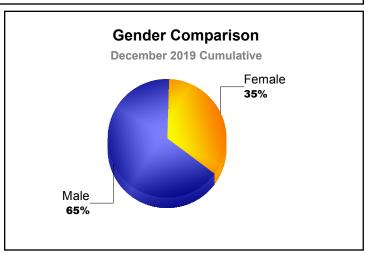
As of December 2019 Cumulative

Year	New Clubs	Dropped Clubs	Gain/ Loss Clubs	New Members	Charter Members	Reinstate Members	Transfer Members	Total Member Added	Total Members Dropped	Gain/ Loss Members
2015-2016	2	-1	1	260	68	40	25	393	-356	37
2016-2017	4	-6	-2	286	132	19	28	465	-450	15
2017-2018	4	-4	0	306	128	25	17	476	-711	-235
2018-2019	0	-1	-1	188	8	11	8	215	-336	-121
2019-2020	0	-4	-4	104	2	4	6	116	-183	-67
Average	2	-3	-1	229	68	20	17	333	-407	-74









MBR0065 Page 1 of 1 1/6/2020 4:31:13AM